Transcriptional atlas of *Drosophila melanogaster* imaginal discs DEG

September 23, 2016

Introduction

Overview of RNA-seq samples Gene Expression

Eye, leg and wing Variance Decomposition DEG Isoform Usage

Wing compartments

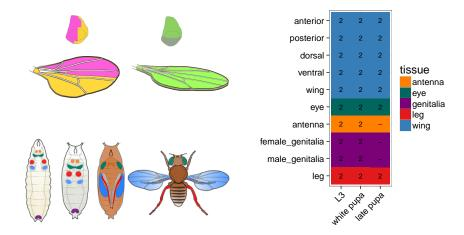
DEG across wing compartments Single cell

Introduction Overview of RNA-seq samples Gene Expression

Eye, leg and wing

Wing compartments

Overview of processed RNA-seq samples




Introduction

Overview of RNA-seq samples Gene Expression

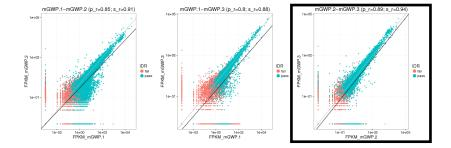
Eye, leg and wing

Wing compartments

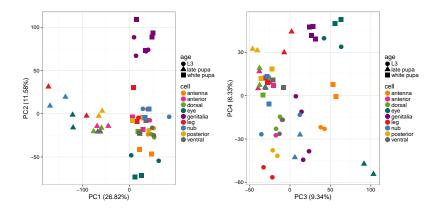
Improved correlation between replicates



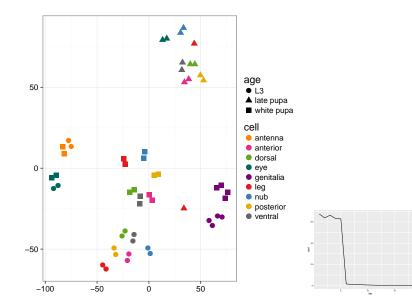
Improved correlation between replicates



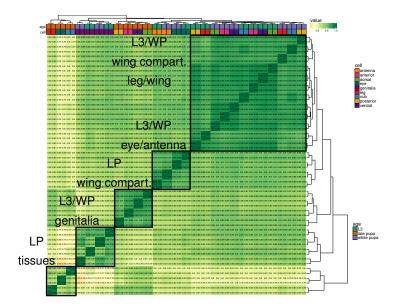
PCA



tSNE



Clustering of gene expression by time



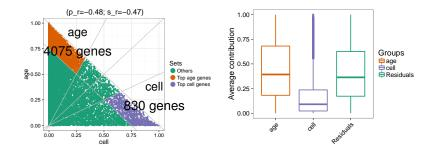
Introduction

Eye, leg and wing

Variance Decomposition DEG Isoform Usage

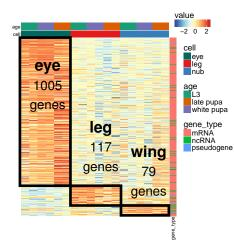
Wing compartments

Time is the main contributor



DEG across tissues

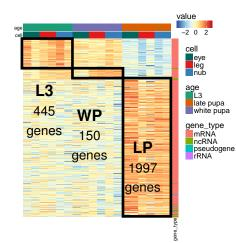
EdgeR - FC>1.5, FDR <0.05



imaginal disc-derived wing morphogenesis

DEG across time

EdgeR - FC>1.5, FDR <0.05



Introduction

Eye, leg and wing Variance Decomposition DEG

Isoform Usage

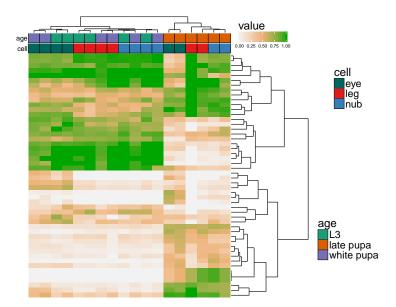
Wing compartments

Statistics of events in annotation FlyBase r6.05 and ERC data

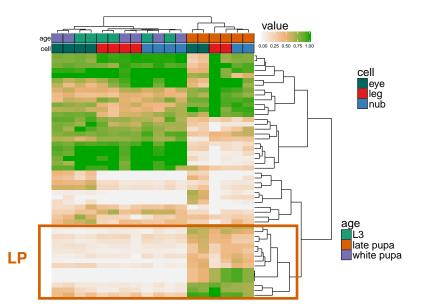
AStalavista: Alternative Splicing transcriptional landscape visualization tool http://genome.crg.es/astalavista/

event	number	ERC
single cassette exon	2535	51
retained intron	1653	10
alternative donor	2598	6
alternative acceptor	2506	6
mutually exclusive	2180	12
multiple exon skipping	522	13
alternative first	3982	-
alternative last	607	-

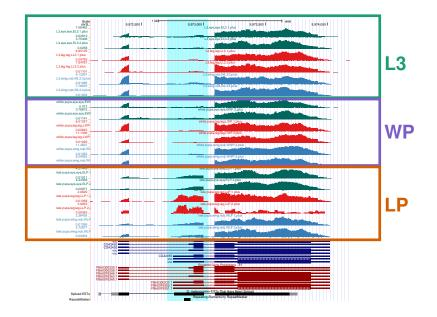
Single exon skipping



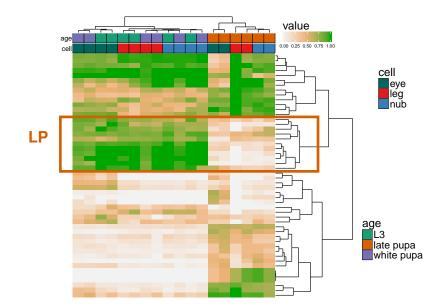
Single exon skipping



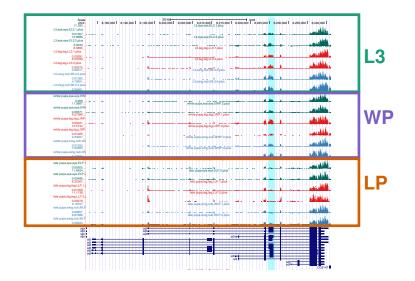
vnc: histone acetyltransferase involved in neurogenesis



Single exon skipping



sdt: neural development



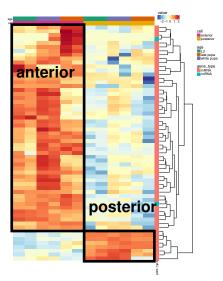
Introduction

Eye, leg and wing

Wing compartments DEG across wing compartments Single cell

DEG across wing compartments - Anterior vs Posterior

EdgeR - logFC>1.5, FDR <0.05



Anterior


cellular developmental process mesodermal cell fate determination

Posterior

wing disc anterior/posterior pattern formation anterior/posterior lineage restriction, imaginal disc

DEG across wing compartments - Dorsal vs ventral

EdgeR - logFC>1.5, FDR <0.05



Dorsal

purine ribonucleotide transport nitrogen compound transport

Ventral

cell killing

disruption of cells of other organism

Single cell

